

Bench-top Extrusion and Spheronization equipment for the development of pellets from extrudate of variable density

- Enhance your teaching efficiency



GRANULATOR - EXTRUDER - SPHERONIZER

ALL- IN -ONE on the bench-top







Mixer / Granulator

Spheronizer

DESCRIPTION

The Caleva Multi Lab (CML) incorporates:-

- An extruder

Within an "all-in-one" compact and robust bench top unit.

An extraordinary piece of equipment offering:-

- A demonstrated ability to reduce trial time by about 50%.
- Reduced requirement of bench-top space

- The smallest possible batch sizes (10 to 100 grams product dependant) saving on product usage and cost whilst remaining fully scalable.
- A range of extruder screws and dies with different properties to be appropriate for the widest range of products and your objectives.

The time saving ability of the CML together with the wide range of options and possibilities offers the R&D team the best chance of success in their development program and the highest level of teaching efficiency in university environments.

THE REMARKABLE CALEVA MULTI LAB PROVIDES AS STANDARD....

- A small base unit with a footprint just slightly larger than a sheet of A3 paper
- O A mixer/high shear granulator for small batches designed to be multi-functional
- O Two extrusion dies (one standard and one high density) for the extruder
- A 3 x 3 mm spheronizer plate with speed up to 4600 rpm
- All required plugs and leads, safety interlocks and safety covers
- O Two different extrusion screws for use with different materials
- An automatic timer

Other options are available - see the following pages



Modify your extrudate density, hardness, friability and porosity at a trial level. Scalable to a larger bench-top extruder (for clinical, or other, larger trials) and a twin screw extruder (for production). Extrudate diameters from 0.5 mm to 3.0 mm on a range of dies offering "low pressure" to "high pressure" extrusion.

The unique CML offers, **as standard**, the possibility of variable density extrusion. As more investigation parameters are offered there is more chance of success with your formulation development.

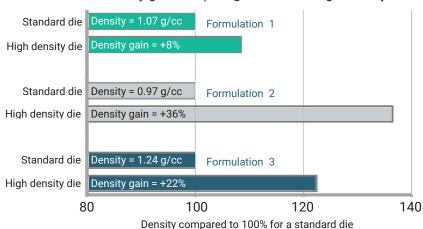
The data shown opposite demonstrates that similar formulations can respond differently to extrusion at different densities.

Different extrusion density can potentially change the properties of a formulation increasing the chances of development success. The CML will enable research scientists to be 100% sure that all available alternatives have been fully investigated.

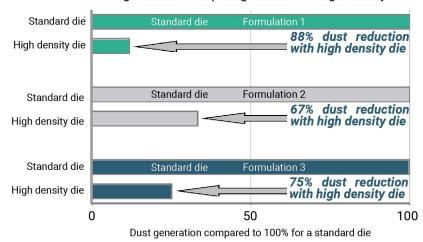
If your initial trials with variable density extrusion show promising results you have the option to obtain additional dies from Caleva that provide a higher or lower density output.



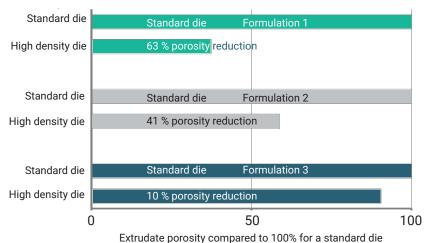
Extrudate density gain comparing standard to high density die



Dust generation comparing standard to high density die



Porosity reduction comparing standard to high density die



When you are developing pellets or making extrudate do you know what could happen if you modify the density of your extrudate?

Possible options are:

- modify extrudate hardness and strength?
- modify the porosity of your extrudate?
- modify your product dissolution profiles?
- make your output more uniform?
- increase drug loading in a single dose unit?
- look at the effect on product cohesion and the effect on physical stability?
- look at the effect on chemical stability?

PRODUCT INFORMATION

EXTRUSION OF "REAL-WORLD" FORMULATIONS WITH DIFFERENT CHARACTERISTICS



Enhance the chances of your development success

- Change the density of your extrudate.
- Use the optimum screw design for your formulation.

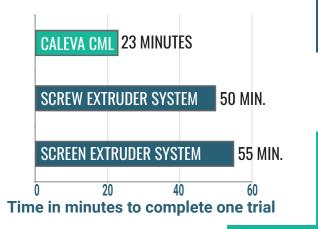
Caleva offers a range of extruder dies to facilitate "variable density extrusion". The CML comes with one standard and one high density die to get you started.

The standard CML unit is supplied with **extruder screws of two different design**. You can expand your range of "extrudable formulations". Working with a wider range of options can **increase your chances of development success**.

REDUCE THE TIME REQUIRED TO COMPLETE YOUR TRIALS

Trials have **consistently demonstrated** that iterations can be completed in **less than half the time** required for other standard benchtop systems.

See our web site for **further details and trial** results.



MUITI-FUNCTIONAL MIXER AND GRANULATOR



Useful for small batches of **creams, powders, pastes, gels, and powder/liquid combinations** in a wide range of proportions.

Bowls with or without water jackets, bowls of different sizes.

High viscosity bowl and blade sets.

Automatic timer offering **consistent results**, through consistent operating parameters.

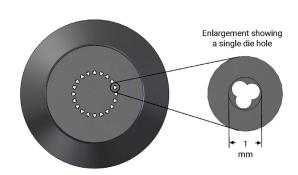
The Mixer granulator is available as **a single separate unit**.

PRODUCT INFORMATION

SPECIALIST DIE AND BOWL / BLADE SETS FOR CATALYST AND CHEMICAL INDUSTRIES

Quad-lobe and tri-lobe dies in a range of sizes and density configurations that will allow you to **increase the surface area to volume ratio** of your extrudate.

Bowl and blades sets designed for use with **higher viscosity materials** are available.



Tri-lobe die ("clover leaf") for the CML. Other designs are possible. Ask us for details.

SPHERONIZER SUITABLE FOR A RANGE OF BATCH SIZES



Spheronizer **designed for batch sizes from the granulator and extruder** with the process visible to the operator.

Operator set automatic timer to achieve **repeatable spheronization**

Scalability and spheronization. The range of Caleva spheronizers is scalable throughout the range to 150 kg per hour production rates.

Variable Density Extrusion ™ AND SCALABILITY

The Caleva Multi Lab is designed for **10-100 g** samples.

When scale up is required:-

- Caleva Variable Density Extruder (VDE) available for batches from 0.25 to 5 kg.
- Caleva Twin Screw Extruder (VD-TSE) can offer an output of up to 150 kg per hour.

Variable density dies are available throughout the range of Caleva screw type extruders.





TECHNICAL SPECIFICATIONS



Caleva CML base unit with several granulator options

Screw type B Extruder unit High density die Low density die



The units

Base unit

- Mixer/Granulator system
- Variable density extruder system
- Spheronizer system

General

The base unit and at least one attachment must be chosen. Generally all three attachments are purchased at the same time.

Product contact 316 stainless steel

FDA food approved plastics

Batch size A wet batch of about 50 g is normal

Timer Automatic timer included

Power requirement 230V, 50Hz, 6.3A or 110V, 50Hz, 10A. 1 ph.

Configuration selected at time of order

The base unit

Size Approximately 480w x 375h x 375d mm
Weight 34.2 kg (220V) or 36.4 kg (110V)
Cabinet Brushed type 304 Stainless Steel

The granulator attachment

Standard bowl Inter-meshing counter rotating blades for

the highest possible shear

Half bowl A smaller "half-bowl" is available for use

with scarce or expensive product

High viscosity bowl Non inter-meshing "z" blade option for

mixing materials of higher viscosity

Water jacket Bowls with or without water jacket are

available

Blade rotation speed Blade A: 15 to 235 rpm

Blade B: 30 to 470 rpm

Extruder Attachment

Standard die plates One 1 mm diameter standard density and

one 1 mm high density dies are included

as standard

Diameter options From 0.5 to 3.0 mm holes are available

Variable density dies Additional high density and low density

dies are available.

Discuss your requirement with us.

Extrusion screws Two different interchangeable screw

designs that offer you the opportunity to work with a wider range of experimental

materials.

Screw speed 15 to 235 rpm

Product output Extrusion pressure can be modified using

additional dies

Spheronizer attachment

Processing capacity 10 to 100 g wet weight

(formulation dependent)

Speed range 300 to 4,600 rpm

Disc Different disc patterns are available. Ask

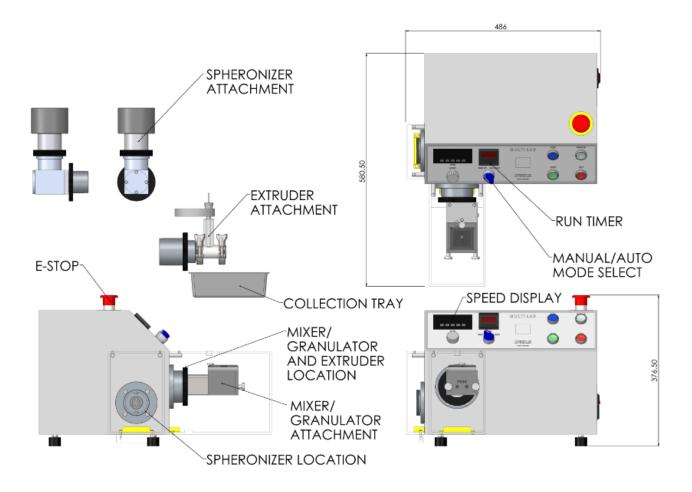
for detalis



Discuss your project with us so that we can advise you on the most appropriate configuration for you and plan for what you are trying to achieve.

GENERAL ARRANGEMENT DIAGRAM

Base unit weight approximately 35 kg



A remarkably small "footprint" for a full size research tool when laboratory bench-top space is at a premium.

The CML can reduce your space requirement by 75% compared to other bench-top equipment offering similar functionality.

De-clutter your laboratory bench-top space.



6



PRODUCT OPTIONS

Support and advice options......

"Is Caleva able to offer advice about the products that I should obtain to achieve my established objectives?"

Development and production equipment is normally a significant purchase that should be suitable for what you want to do for several years into the future. It is important that the right decisions are taken before the equipment purchases are decided.

ITO HELP YOU ACHIEVE MORE

For many purchasers, the technology that they are investing into is relatively new and may not be well known.

In these cases, the time to obtain advice is before the purchase decisions are made.

We at caleva have been making pellets and extrudates for about 50 years. If you will share with us what you are trying to achieve then we would be in a good position to share with you our experience. This should enable you to be confident that the equipment that you buy is appropriate for your project.

This support and advice should be used before purchase decisions are made. We will give this help free of charge.

Reduce your batch size......

"Can I work with smaller batch sizes with the CML if my product is very expensive or scarce?"

For some applications where an increase in mixing power is needed (for example in the case of very stiff materials) then a smaller bowl might provide a solution. The smaller bowl has a batch size of about 10 to 20 grams (wet weight) and using smaller blades provides more power to be applied to a smaller mixing surface. Mixing bowls can be used with or without inserts as required.

In the case of very scarce or expensive materials then a small bowl will help to run trials with smaller amounts of material.

Using 15 grams of material in the smaller mixing bowl will provide a sample that is still large enough to effectively use in the extruder and spheronizer.

Ask us about the reduced size mixing bowl and blade set.

Granulation Cool or heat the material in the bowl.........

"My product is sensitive to excessive heat or may not mix properly when cold. Can I cool or heat the material in the MTR3 mixing bowl during my trials?"

Some experimental work might benefit from product that is either heated or cooled in the CML granulator mixing bowl during the experimental process.


A water jacketed bowl suitable for heating or cooling can be offered with both the full size and the reduced size bowls. A separate water bath and circulation pump will be necessary.

Caleva can also provide a heating and cooling water circulatory system if required, but most customers generally source this from their local supplier.

Stiff or viscous material.....

For working with very "high viscosity" materials an advanced sigma blade has been designed. This allows a more viscous type of material to be









PRODUCT OPTIONS TO HELP YOU ACHIEVE MORE

Pellets with different diameters......

"I want to make pellets of different sizes. How can I achieve this with the caleva CML?"

The determination of the pellet size is mostly due to the diameter of the extrusion hole in the extruder die. As a general rule, the pellet will approximately have the same diameter as the die holes. This can vary a

little, but this is the factor that has the greatest influence on pellet size.

Caleva can offer CML dies with **hole diameters from 0.5 mm to 3.0 mm** in 0.1 mm increments.

Make extrudate with different density......

"I want to investigate the effect of extrudate density on my formulation or final product. How can I achieve this with the caleva CML?"

We offer dies that produce extrudate of different density. The effectiveness of these dies is dependant on the properties of the specific formulation.

We offer two low density dies and an additional 3 high density dies of increasing intensity. The basic equipment is supplied with one "standard" and one "high density" die. These can be used to see if additional benefits can be obtained for your formulation. If necessary additional dies can then be acquired.

This offers the user the unique ability to investigate how variations in extrudate density can affect your formulation.

The CML also comes with 2 different extruder screws, as standard, to compliment the different dies and materials you may be working with. You can choose which screw works most effectively with your formulation.

Contact us for additional advice.

⊘ Increase the surface area of the extrudate......

"How can I increase the surface area of my extrudate as I need this for use as a catalyst?"

We can manufacture and supply a range of specialist "non- circular" die hole designs including dies with "tri-lobe" and "quad-lobe" hole shapes. These can be various designs and configurations

according to your requirements.

Contact us for a discussion if you have specific requirements.

A recommended consumable item!

"Are there any consumable items that you would advise me to purchase with the CML?"

There is a small "bush" (washer) that sits on the end of the extruder screw. From experience we have found that where there are several operators it is possible to lose this "bush" during the cleaning.

process. They are not expensive and we generally recommend that it is better to optionally order 20 to 50 of as part of the initial purchase of the equipment. This should be enough for several years of careful use.

"How can I be sure that the spheronization disc pattern is optimum for my pellets characteristics?"

Different spheronizer disc patterns are available. Please contact us for details of the cross

hatch and radial patterns that are available

"Is there any risk that a sticky formulation might stick to the spheronizer wall or the rotating disc?"

If at some point in the future there is the possibility that you may wish to work with materials that are known to be sticky then applying to the spheronizer disc and the interior of the drum a coating of PTFE is a possible option. If you want to consider the option please discuss this with us.





INSTALLATION, TRAINING AND VALIDATION OPTIONS

PRODUCT OPTIONS

TO HELP YOU ACHIEVE MORE

⊘ Validation and training options.....

○ "Will caleva be able to offer a full validation package for my equipment if this is necessary?"

Caleva can offer a range of training and validation options. These can be customized so that they are appropriate for your specific requirements.

A summary is given below. You should discuss your actual needs with us so that an appropriate package can be offered.

An ISO 9002:2015 compliant and certified quality check is completed before equipment is shipped (a copy is supplied to the customer if requested). A separate FAT is not normally necessary but can be performed if required.

You can attend if you wish to do so. We can provide local assistance, but you will be responsible for your own expenses incurred or your transportation, subsistence, and accommodation.

Customer training at the Caleva site

Training is optional, but recommended if the process of extrusion and spheronization is new to you or your staff would benefit. We offer training at our site before the equipment is shipped or

at your site after the equipment has arrived. If either of these options are not suitable then we can offer training and installation support by Skype (or similar).

⊘ Installation, training and validation at your site

A full set of options for training, installation and validation of all Caleva equipment can be offered at your site. The details will depend on your location

and your specific equipment. Contact us to discuss your preferences and we will put together a proposal for you.

With Caleva assistance at Caleva site:

The IQ/OQ package can be completed (as far as possible) at the Caleva site by us. You may attend if you wish to do so. An additional set of blank documents is provided to allow you to re-do the IQ/OQ in your own facility after installation.

With Caleva assistance at customer site:

IQ/OQ and installation completed at the customer site at the same time as installation and training. **Provision of blank IQ/OQ documents only:**

If you do not require assistance to complete the

IQ/OQ then a set of blank documents can be purchased from caleva so that you can complete this at your site without a Caleva presence.

Provision of material certificates only:

Consistent with most companies today Caleva does not automatically offer material certificates for product contact parts. Caleva will provide free of charge a letter confirming that material certificates will be available for purchase by the original purchaser for a period of 12 months from the date of purchase. Material certificates can be purchased if required.



COMPANION EQUIPMENT

TO HELP YOU ACHIEVE MORE

PRODUCT OPTIONS

⊘ Formulation development optimization.......

"Can Caleva suggest something to help me develop my formulations?"

The Caleva MTR is well established as a valuable formulation development, formulation research and production quality control tool.

It provides a fast, quantitative and reproducible measurement of the wet mass in terms of the torque produced when shearing the granulation within the pivoted mixing bowl.

This ability allows formulations to be optimised and product and excipient quality issues to be identified. A valuable tool for formulation development.

Please talk to us about the Mixer Torque Rheometer and ask us about available case studies.

Please ask us for more information.



Orying and coating pellets.....

"The batch sizes of my pellets produced are very small. What can I use to apply functional or cosmetic coatings to these small batches?"

If you are producing small quantities of pellets with the Caleva Multi Lab and these require drying or coating then the best drying and spraying equipment that can operate with such small sample sizes is the Caleva Mini Coater Drier.

Small quantities of small particles (from a few grams) can be coated and dried in minutes.

Other pellet coaters might require a minimum batch of between 300 g and 500 g to work effectively. This robust, simple-to-operate, bench-top unit provides a cost-effective solution for drying and coating particles fully compliant with principles of GLP.

Please talk to us for more information.



Included in the standard Caleva Multi-Lab package

- 1. The base unit.
 - Let us know if you prefer or require a 110 volt or a 220-240 volt machine.
- 2. The mixer/granulator attachment with a plain bowl and standard blade set.

Talk to us if you think you may need a high viscosity bowl and blade set.

3. The extruder attachment with a 1 mm diameter hole standard die and a 1 mm diameter hole high pressure die.

Ask us about extra dies that offer higher or lower extrusion pressure.

4. Two interchangeable extruder screws

Two different screw designs that offer you the opportunity to work with a wider range of experimental materials

5. The spheronizer attachment.

Comes with a standard cross hatch disc. If your material is sticky consider a non-stick coating on the drum and/or the disc.

We work world-wide with these industry sectors:-

Agriculture, Aquaculture, Biotechnology, Catalyst, Ceramics, Cosmetics, Detergents, Food, Neutraceuticals, Pharmaceuticals

SOME OF THE SUCCESSFUL COMPANIES THAT HAVE SHOWN THEIR TRUST IN CALEVA BY WORKING WITH US



Nothing else offers so many experimental options in a single package, or facilitates trials to be completed so quickly!

Increase your chances of development success

TALK TO US +44 (0) 1258 471122 info@caleva.com www.caleva.com



Cert. No. 1503